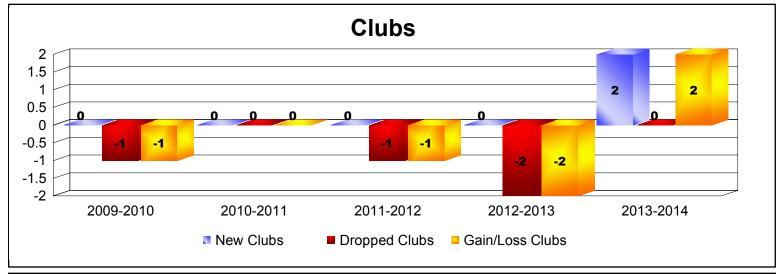
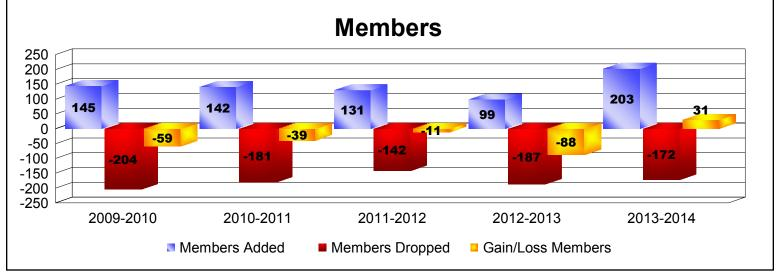
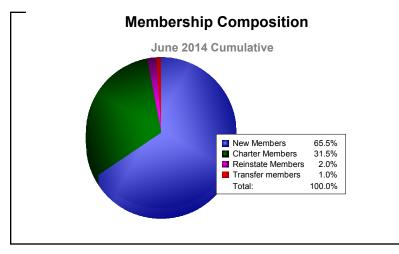
District 1 D

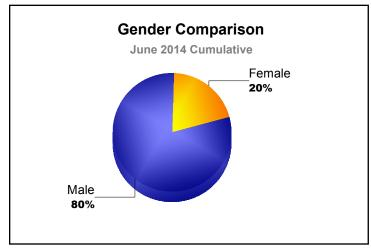
As of June 2014 Cumulative

Year	New Clubs	Dropped Clubs	Gain/ Loss Clubs	New Members	Charter Members	Reinstate Members	Transfer Members	Total Member Added	Total Members Dropped	Gain/ Loss Members
2009-2010	0	-1	-1	127	0	13	5	145	-204	-59
2010-2011	0	0	0	127	0	13	2	142	-181	-39
2011-2012	0	-1	-1	127	0	1	3	131	-142	-11
2012-2013	0	-2	-2	93	0	3	3	99	-187	-88
2013-2014	2	0	2	133	64	4	2	203	-172	31
Average	0	-1	0	121	13	7	3	144	-177	-33









MBR0065 Page 1 of 1 9/2/2014 12:28:08PM